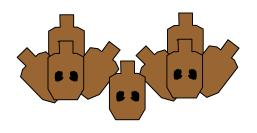
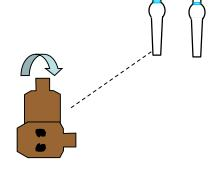


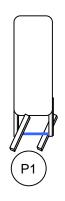


Scenario	You're the last person at the wall and it's up to you to stop the enemy from over running you.	
Scoring	Vickers	
Concealment	Optional	
Starting Position	P1 Hands on wall Gun loaded to division capacity.	
Description	At the signal go to P2 and engage all targets. Proceed to P3 and engage all targets. All paper gets 2 shots each. Steel must fall.	
Scored shots	17	
Targets		
Props		
Setup notes		
SO Notes		
	BAY A	

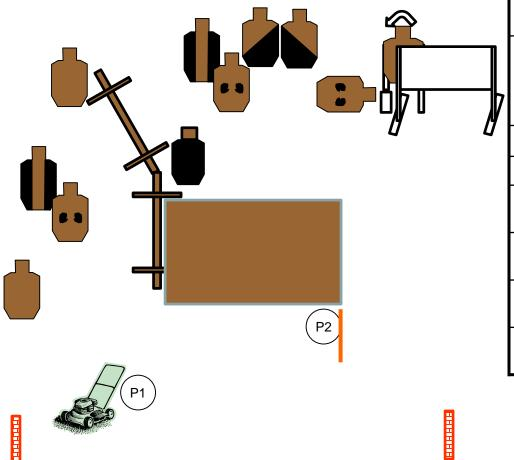
Last Stand Mark 7-2019 Stavrakis








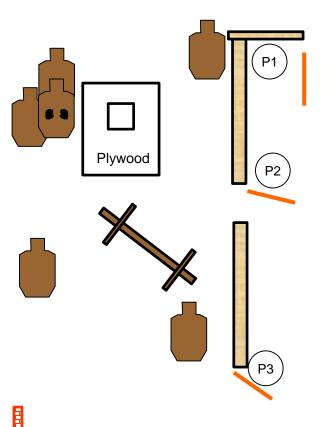
Scenario	Easy Peasy?
Scoring	Vickers
Concealment	Optional due to hot weather
Starting Position	P1 Gun loaded to division capacity.
Description	At the signal, engage all targets from behind Bianchi, either side. All paper gets 2 shots, steel must fall.
Scored shots	16
Targets	
Props	
Setup notes	
SO Notes	
	BAY B



Scenario	You got a job cutting grass at a city park which happens to be where crack heads hang out. They say you're bothering them and attack you. You have to protect yourself.
Scoring	Vickers
Concealment	Optional due to hot weather
Starting Position	P1 Both hands on the mower handle. Gun loaded to division capacity.
Description	At the signal draw and engage targets in tactical priority, near to far. Proceed to P2 and in barricade order, engage all targets. All paper gets 2 shots each. Steel must fall.
Scored shots	17
Targets	
Props	
Setup notes	
SO Notes	
	BAY C

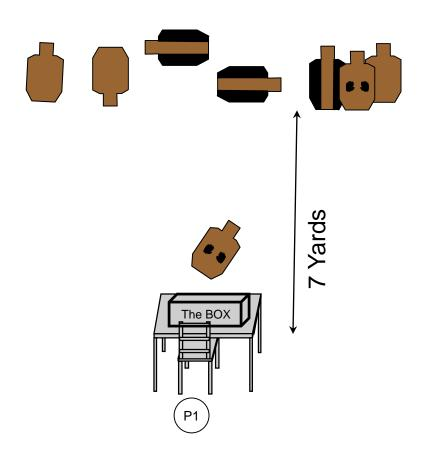
Ashbury Park Mark 7-2019 Stavrakis
--





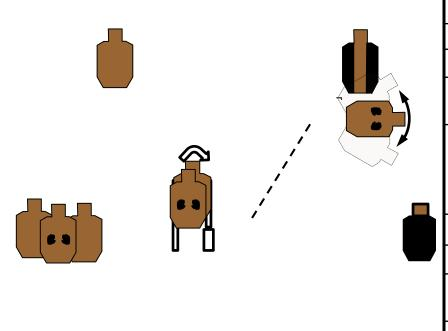
Scenario	You're a security guard in a chemical warehouse. A gang breaks in intending to steal chemicals to make crystal meth but you break up the heist.	
Scoring	Vickers	
Concealment	Optional due to hot weather	
Starting Position	P1 Facing corner Gun loaded to division capacity.	
Description	At the signal engage targets to the right of the wall. Move to P2 and engage targets through window. Proceed to P3 and engage targets. All paper gets 2 shots each.	
Scored shots	16	
Targets		
Props		
Setup notes		
SO Notes		
	BAY D	

In the warehouse	Mark	7-2019
	Stavrakis	



Scenario	Left – right – middle drill
Scoring	LIMITED Vickers
Concealment	OPTIONAL
Starting Position	P1 Gun in <u>The Box</u> Gun loaded with 6 rounds only. All other ammo on TABLE
Description	At the signal retrieve gun and with strong hand only, engage each target with 1 shot each, any order. After reload, re-engage all targets with weak hand with 1 shot each. Then re-engage each target freestyle with 1 shot each.
Scored shots	18
Targets	
Props	
Setup notes	
SO Notes	
	BAY E

Lefty Righty Mark 7-2019 Stavrakis



Scenario	Skill test
Scoring	Vickers
Concealment	Optional
Starting Position	P1 Facing up range, Hands in surrender. Gun loaded to division capacity.
Description	At the signal, turn and engage targets in tactical order, near to far. All paper gets 2 shots each. Steel must fall 2 rows of targets
Scored shots	13
Targets	
Props	
Setup notes	
SO Notes	
	BAY F

/	_	_
/	_	
	P	ı
\	•	•



Near to far	Mark Stavrakis	7-2019
	l	